DL-3400 SERIES

HIGH SPEC TELEMETRY LINK

VHF: 132-150, 150-174 MHz UHF: 406-430, 450-470 MHz



Dataradio's DL-3400 Series of analog radios are ideal for telephone line replacement applications and are readily adaptable with the DL-3282 Bell 202 and other FSK style modems. These premier units have FCC and Industry Canada approval and meet European ETSI standards for data applications.

SUPERIOR SPECIFICATIONS provide fast attack lock times. The DL-3400 operates at 1 - 5 watts adjustable RF output power with minimal keyup/down sideband noise and superior frequency stability.

THE DL-3400'S DIAGNOSTICS PORT provides the interface for the user to design and incorporate diagnostic applications with functions like forward/reflected power, RSSI, temperature, current sense, modulation flatness, and power set.

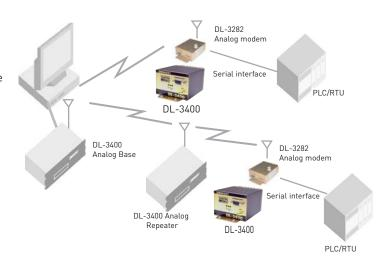
TWO POWER SAVING FEATURES provide power conservation methods:

Sleep mode draws a maximum 10 mA and is operational in 13 milliseconds

Cold start allows the user to cycle power on and off with a unit that reaches operational state in less than 30 milliseconds

THE DL-3400'S dependability makes it the perfect choice for those applications where high-speed data rates are not essential.

ALL DATARADIO PRODUCTS are designed to last and are backed by our standard two-year warranty. The DL-3400 is manufactured in the USA.



DL-3400 TECHNICAL SPECIFICATIONS GENERAL

	VHF	UHF			
Frequency Range	132-174 MHz	380-512 MHz			
Frequency Control	Synthesized				
Channel Bandwidth	12.5 or 25 kHz				
Operating Voltage	10 - 16 VDC				
Operating Temperature	-30°C to +60°C				
Data Interface	RS-232 DB-9				
FCC Type Acceptance	NP42423422-007	NP42423412-004			
FCC Emission Designators	16K0F1D/F3D/F3E	16K0F1D/F3D/F3E			
	11K0F3E	11K0F3E			
IC Type Acceptance	933-195-245	933-195-238A			



DL-3400 TECHNICAL SPECIFICATIONS

RECEIVER

	VHF	UHF		
RF Input Impedance	50 ohms			
Frequency Stability	1.0 ppm 1.0 ppm			
Carrier Detect	High/low programmable TTL levels			
Selectivity	70 dB @ 25 kHz 70 dB @ 25 kHz			
	60 dB @ 12.5 kHz	60 dB @ 12.5 kHz		
Intermodulation	70 dB 70 dB			
Spurious and Image Rejection	70 dB	70 dB		
FM Hum and Noise**	-45 dB @ 25 kHz	-45 dB @ 25 kHz		
	-40 dB @ 12.5 kHz	-40 dB @ 12.5 kHz		
Sensitivity	<0.35µV @ 12 dB SINAD			
Current Drain	110 mA maximum (without RS232 connection)			
Data Output	De-emphasis or flat			
Data Output Level	Adjustable			
Wideband Output Level	150mV RMS, adjustable down			
Narrowband Output Level	707 mV RMS, adjustable up or down			
Audio Response	Audio, FSK, sideband AC coupled - inverted or noninverted			
	wideband DC coupled - noninverted only			

TRANSMITTER

	VHF	UHF		
Bandwidth without tuning	132 -150: 18 MHz	450 - 470: 20 MHz		
Bandwidth without tuning	150 -174: 24 MHz	all other bands: 16 MHz		
RF Output Power @ 13.6 volts	1 - 5 watts, adjustable			
RF Output Impedance	50 ohms			
Duty Cycle	50% @ 5 watts, 30 sec maximum transmit			
Frequency Tolerance	1.0 ppm 1.0 ppm			
Spurious and Harmonic Emission	on -37 dBm (-74 dBc) -37 dBm (-74 dBc)			
FM Hum and Noise**	-45 dB @ 25 kHz	-45 dB @ 25 kHz		
	-40 dB @ 12.5 kHz -40 dB @ 12.5 kHz			
Current Drain	2000 mA @ 5.0 watts at 13.3 VDC			
Modulation Distortion	<5%			
Data Input	Pre-emphasis or flat			
Data Input Level	200-800 mV RMS, factory set to 400 mV RMS			

INTERFACE INFORMATION

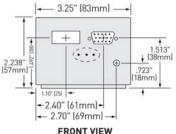
Antenna Connector: SMA bulkhead

User Interface				Programming Interface			
Connector: 10-pin 3M (Type 3325)			Connector: RS-232 DB-9 female				
Pin	Description	Pin	Description	Pin	Description	Pin	Description
1	Wideband Data In*	6	PTT	1	Sleep mode	6	Program 0
2	Wideband Data Out	7	Carrier detect	2	RxD	7	_
3	Frequency select	8	Data In	3	TxD	8	Program 1
4	RSSI	9	Ground	4	_	9	Program 2
5	Supply	10	Data out	5	Ground		

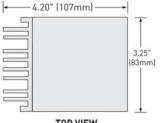
^{*} Use of the wideband data port requires separate FCC certification.

Specifications are for most applications using good RF propagation and installation practices. Refer to the DL-3400 Series Technical Manual for minimum specifications.

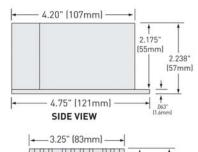
MECHANICAL LAYOUT



FRONT VIEW



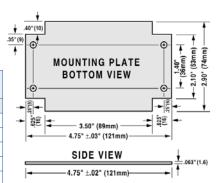
TOP VIEW



2.175" (55mm)

2.238" [57mm]

REAR VIEW



DL-3400 Mounting Plate Dimensions

^{**} Psophometrically weighted